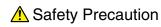
Specifications

Item Model	PLK-J6040	PLK-J6040R	PLK-J6040R3	PLK-J6040RH
Stitching style	Single-needle lockstitch			
Hook	Double-size shuttle hook	Double-size rotary hook	3-fold size rotary hook	6-fold rotary hook heavy
Needle	DP×17 #18	DPx17 #21	DPx17 #21	DD×1 #26
Sewing area (X x Y)	600mm x 400mm			
Max. speed (Note 1)	M3 motion: 2000 rpm	M3 motion: 2500 rpm	M3 motion: 2500 rpm	M3 motion: 1000 rpm
eeding system	M3 motion : Intermittent and/or continuous			
Stitch length	0.1 to 20.0mm (min. resolution 0.1mm)			
Max. stitches	20,000 stitches/pattern			
Max. patterns	9,000 ^(Note 2)			
Memory medium	USB flash memory			
Axis control	7 axis : Head & Hook & presser foot & thread tension & trimmer & X & Y			
Jpper shaft motor	Mitsubishi Electric 750W direct servo motor			
Lower shaft motor	Mitsubishi Electric 400W direct servo motor			
Vork holder	Chucking system			
Needle bar stroke	41 mm	40 mm	42 mm	51 mm
Thread take up lever stroke	78 mm	73 mm	2 positions : 77mm / 74mm	100 mm
Presser foot drive	Direct drive by stepping motor			
Presser foot lift stroke	Max. 24.0mm variable in 0.1mm step			Max. 30.0mm variable in 0.1mm
Presser foot stroke	Digital adjustment stroke: 0.0 to 10.0mm			
Upper thread tensioner	Manual or digital switchover method			
	Input data save function provided			
	Stitching direction-compatible automatic adjustment function provided			
rim knife type	Horizontal engagement LU type by stepping motor			
Dil lubrication	Spray method: Spray time adjustment			
Operation panel	6.5-inch color LCD touch panel with USB port			
External device Input / Output	Total: 27 NPN + 2 Analogic (Free : 21 NPN / 2 Analogic)			
nterface	Ethernet (Note 3) (CC-Link IE Field Basic compatible), USB communication			
Barcode reader	USB barcode reader (HID) supported			
Thread break detection, skipped stitch detection	Standard equipment			Option
Stitch alert	Option			Standard equipment
Programmable controller	Dual original step sequence function			
Outline dimensions	1350 x 1570 x 1205 mm (WxDxH)			
Mass	440 kg			450 kg
Power supply	200 to 240V single-phase/three-phase			

^{*1:}Sewing speed may be limited by the type of sewing material, presser weight and stitch length, etc






To ensure safe and proper use of the products in this document, please make sure to read the relevant instruction manuals and technical notes before use.

Note: Be sure to confirm the details of the warranty when making a purchase.

MITSUBISHI ELECTRIC CORPORATION

FACTORY AUTOMATION SYSTEMS
Tokyo Building, 2-7-3 Marunouchi, Chiyoda-ku, Tokyo 100-8310, JAPAN http://www.mtco-web.co.jp/misin/english/index.html

Revised publication, effective January 2020. Specifications are subject to change without notice.







^{*2:}The max. patterns may be limited depending on the number of stitches of each pattern in the men

^{*3:}Ethernet is a trademark of Fuji Xerox Co., Ltd.



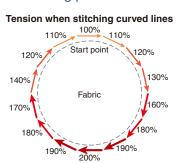


The evolution of future sewing

Everything to improve usability

Optimizes thread tightness in all stitching directions Digital tension function

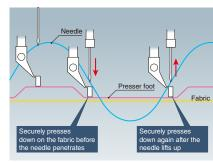
The sewing machine selects the optimum tension according to the stitching pattern.



The bobbin can be replaced from the top

Independent presser foot motion

The fabric pressing time and timing can be adjusted digitally to prevent the fabric from lifting up. This contributes to stable needle location and reduced stitch skipping.





Easy to see operations and simple 6.5-inch color operation panel

Sewing machines equipped with "Pokayoke" to prevent human error

Materials thickness confirmation function ensures proper material layers before sewing starts.

Quality assurance from quality control

Equipped with the seam error detection function
The history and condition of every stitch can be
transferred to storage device for future traceability.

M3 Motion: Mix between intermitent and continuous needle motion

This unique feature reduces vibration and noise to optimize the sewing.

E-stitch: Prevention of skipped stitches at start-up

Perfect thread maintain at start-up.

Modular concept

4 different hooks available for the highest flexibility and to meet all your specific needs:

Shuttle / Rotary / Rotary x3 / Rotary Heavy.

Next-generation IT factory management

PLK-**7**6040: S/R/R3/RH

Integrated FA-IT solutions driven by Mitsubishi Electric



e-F@ctory enables visualization of operating status through enhanced communication functions, contributing to flexible factory management. The best partner for sewing machines and other Mitsubishi Electric FA products

